

19<sup>th</sup> February 2024



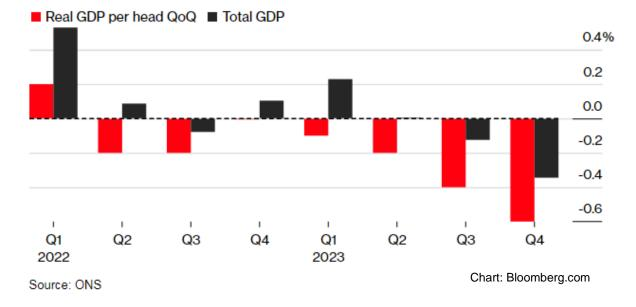
### UK house prices: turning a corner

- UK house price declines coincided with recession data
- Mortgage market is easing with prospect of falling interest rates
- House prices have report first uptick since July 2023

Recent data shows the UK economy was in recession in 2h23. This was already reflected in GDP per capita and house price data. The mortgage market is easing with the prospect of falling interest rates as inflation moderates. House prices have reported their first uptick since July 2023.

#### UK house price declines coincided with recession data

Whilst recent GDP data shows that the UK was in a technical recession in 3q23 and 4q23, the GDP per head figures show that sequential declines started much earlier back in 2q22<sup>1</sup>.



*Fig.1. Real GDP per head data has been declining since 2q22* 

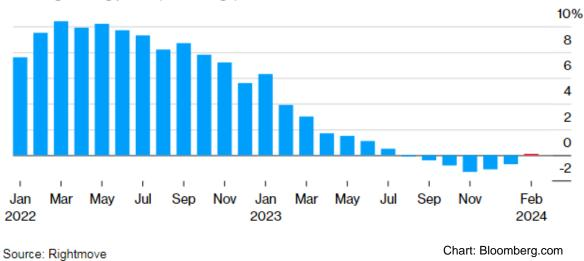
These declines coincide with the declines in house prices as household budgets were squeezed. Annual change in UK house prices started decelerating in May 2022<sup>2</sup>, and turned negative in August 2023, when borrowing costs also peaked.

<sup>&</sup>lt;sup>1</sup> <u>https://www.bloomberg.com/news/articles/2024-02-15/uk-fell-into-technical-recession-in-second-half-of-last-year</u>

<sup>&</sup>lt;sup>2</sup> <u>https://www.bloomberg.com/news/articles/2024-02-19/uk-home-asking-prices-rise-as-mortgage-relief-spurs-activity</u>







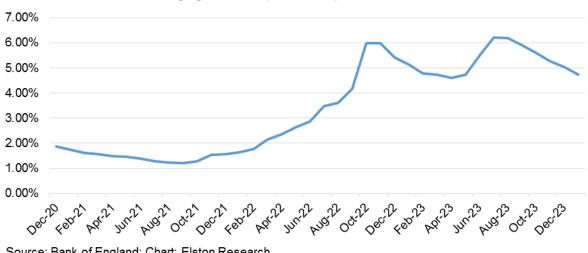
Average asking prices (YoY change)

#### Mortgage market is easing with prospect of falling interest rates

The mortgage market is also easing with the prospect that the Bank of England's may start cutting interest rates in 2024.

For example, the average quote on 2 year fixed rate mortgage based on 75% Loan-To-Value (LTV) was 4.73% in Jan-24, compared to a high of 6.22% in July-23.

Fig.3. Quoted 2-year fixed-rate 75% LTV mortgage rates



#### UK 2Y Fixed Rate Mortgage Quote (75% LTV)

Source: Bank of England; Chart: Elston Research



#### House prices have report first uptick since July 2023

The prospect of lower interest rates, and easing borrowing costs has been supportive and UK house price changes turned positive again in February 2024 for the first time after seven months of declines, with growth of +0.1%yy.

UK Property Securities, represented by the iShares UK Property UCITS ETF (which tracks the FTSE EPRA/NAREIT UK Index of UK listed real estate companies and Real Estate Investment Trusts (REITS)), meanwhile have seen a modest recovery since the lows of October 2023. Performance remains remoted owing to the malaise in the commercial real estate sector from economic weakness and changing working patterns that is leaving the office sector with vacancies and falling demand for space..

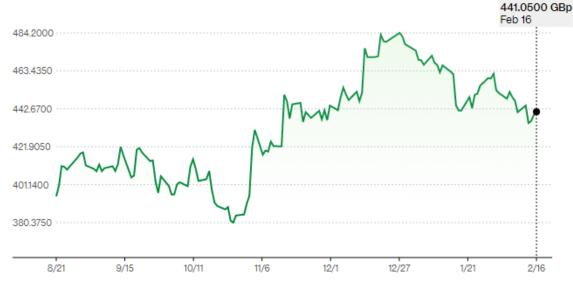


Fig.4. UK Property securities' 6 month performance

Source: Bloomberg.com

#### Summary

The potential for falling interest rates once the Bank of England deems inflation to be contained should be supportive for mortgage conditions and therefore houseprices, which could be turning a corner. The outlook for commercial UK property, which is the primary driver for UK property securities funds, remains more mixed.

Henry Cobbe, CFA

Head of Research, Elston Consulting

#### Further Reading

https://www.elstonsolutions.co.uk/insights/category/real-assets





## Find out more

For more insights and information on research, portfolios and indices, visit:

www.elstonsolutions.co.uk or NH ETF<Go>

## www.elstonsolutions.co.uk

## ABOUT ELSTON

We research, design and build investment solutions with and for asset owners, managers and advisers.

Our Research & CPD focuses on multi-asset strategies, index funds and ETFs.

# NOTICES

With reference to the European Union Directive 2014/65/EU on markets in financial instruments ("MiFID II"): this Report does not provide a recommendation for an action, provides information freely available for public consumption and does not therefore constitute "Research" as defined by MiFID II. This is because this report contains purely factual information on one or several financial instruments or issuers and does not explicitly or implicitly recommend or suggest an investment strategy. It does not therefore constitute an investment recommendation as defined within the meaning of Article 3(1)(35) of EU Markets Abuse Regulation ("MAR"), in conjunction with Article 3(1)(34) of MAR. For further information, please refer to ESMA guidance ESMA70-145-111 Version 12.

With reference to the European Union's Market Abuse Regulation (Regulation (EU) 596/2014): we warrant that the information in this report is presented objectively, and the following commercial interests are hereby disclosed: Elston Consulting Limited creates research portfolios and administers indices that may or may not be referenced in this report. If referenced, this is clearly designated and is to raise awareness and provide purely factual information as regards these portfolios and/or indices.

An "Index" is a Regulated Benchmark. An "Index Portfolio" is not a regulated benchmark but a research portfolio of indextracking investments with a periodic rebalancing scheme.

All company, product and service names and trademarks used in this article are for identification purposes only and are the property of their respective owners, and their usage does not imply endorsement.

This document is not an advertisement or financial promotion. It is provided for informational purposes only and is not intended to be an offer or solicitation, or the basis for any contract to purchase or sell any security or other instrument, or for Elston Consulting Limited to enter into or arrange any type of transaction as a consequence of any information contained herein.

This document is issued by Elston Consulting Limited registered in England & Wales, registration number 07125478, registered office: 1 King William Street, London EC4N 7AF.

© Elston Consulting Limited. All rights reserved No unauthorised reproduction.